




### A SAFER, STRONGER DOCK LEVELER

FOR DECADES all dock levelers installed in a concrete pit have required an installer to place and weld steel shim under the rear frame in order to level the device and provide long-term support. This conventional process can lead to install errors as installers are often working under the dock leveler in a cramped environment and may not use the correct size shim and/or weld the shim properly. The result... the dock leveler can suffer structural fatigue which may lead to expensive repair or replacement.







#### **SAFETFRAME ADVANTAGES:**

- Greater structural strength & durability
- Eliminates installation issues common with conventional dock levelers
- Ensures level transition from warehouse floor to dock leveler
- Eliminates premature structural fatigue due to improperly shimmed/installed dock leveler





- Centralized equipment controls simplify operations
- Interlocks equipment to ensure safe, sequential operation
- Labels can be customized with customer logo's, bilingual information and custom backgrounds



**BEFORE** 

#### **AFTER**



#### **DOCK LEVELERS**

**SERCO DOCK LEVELERS** can bring a new level of safety and security to your loading docks. With a comprehensive line of air, hydraulic, mechanical and vertical levelers, Serco has a dock leveler for every need and budget.



#### **◆ W SERIES MECHANICAL DOCK LEVELER**

- Pull-Chain activation
- Unlimited float, easy release hold-down
- Easy walkdown
- HYDRA CAM™ design
- SafeTFrame® design

#### AB AIR BAG DOCK LEVELER >

- Economical push-button activation
- Virtually maintenance-free
- Automatic lip extension
- SafeTFrame® design
- CLEAN FRAME® design
- Optional Reflex<sup>™</sup> Anti-Stump-Out safety system






#### **◆ POWER ASSISTED DOCK LEVELER**

- Push-button activation
- Low voltage power-assisted design
- Automatic lip extension
- Manual operation in event of power failure
- SafeTFrame® design
- CLEAN FRAME® design
- Optional Dock-Guard<sup>™</sup> barrier lip

#### HFC HYDRAULIC DOCK LEVELER ▶


- Push-button activation
- Full hydraulic operation
- Velocity fuse safety system
- Full control package
- Very low cost of ownership
- **SafeTFrame**® design
- CLEAN FRAME® design
- Optional Dock-Guard<sup>™</sup> barrier lip





#### **VERTICAL STORING LEVELER** ▶

- Push-button activation
- Stores Vertically in pit or dock shelf
- Helps maintain the ultimate clean work environment
- Ideal for cold storage, food and high-tech applications
- Provides safety, security and energy efficiency at the dock



#### **VERSA SERIES LEVELERS** ▶

- 9' wide leveler deck
- Full, unobstructed access for wide loads
- Ultimate dock leveler flexability
- CLEAN FRAME™ pit design
- Optional Dock-Guard™ barrier lip

#### ◆ HD HEAVY-DUTY HYDRAULIC DOCK LEVELER

- For the heaviest loading applications
- Reinforced gusseted lip
- I-beam deck structure
- Velocity fuse safety system
- CLEAN FRAME® design
- Optional Dock-Guard<sup>™</sup> barrier lip



#### **◆ DOCK-GUARD™ BARRIER LIP**

- Full-time run-off protection
- Virtually maintenance-free
- Below dock end loading protection
- Smooth transition when lip extended
- 400% stronger than a conventional leveler hinge



#### **SAFETY PRODUCTS**

**THE LOADING DOCK** is a high-risk area for on-the-job accidents. That's why serco offers a full line of safety products designed to effectively eliminate the dangers of trailer creep, trailer walk, premature departure and empty, open docks.

## PITBULL® SAFETY-LOC® POWERED VEHICLE RESTRAINT ▶

- Dual Locking positions at 7" and 11"
- Non-Impact design provides long life
- Low cost of ownership
- 32,000 lbs. of restraining force
- Advanced safe engagement signaling
- Auxilary power down
- Solid-state controls
- LED interior/exterior communication lights

# PITBULL® SAFETY-LOC® MECHANICAL VEHICLE RESTRAINT

(NOT PICTURED)

- Non-impact, manual operation
- Dual locking positions at 7" and 11"
- 32,000 lbs. of restraining force
- · Low maintenance required
- Exterior communication signs





#### **◆ APS-2000 VEHICLE RESTRAINT**

- Impact-style design
- Rotating hook engagement
- Patented IP 65 rated motor with non-adjustable electro-mechanical brake



# **◆ SAFETY-LOC® SLP**RETRACTABLE VEHICLE RESTRAINT

- Push-button activation
- Hydraulically actuated
- Stores under dock leveler, away from ice and debris
- Locking unit floats with trailer movement
- Low maintenance
- Driveway clear for snow removal

#### SAFETY-CHOCK™ WHEEL RESTRAINT ▶

- Push-button activation
- Driveway mounted
- Secures trailers with lift gates or no rear-impact guard
- Designed for the toughest environments
- Interior/exterior communication system
- Greatest flexability in wheel restraint





### **◆ SERCO UNIVERSAL TRUCK-CHOCK™**WHEEL RESTRAINT

- Flush-mounted, in-ground design
- No "lift gate" interference
- No pup trailer interference
- Acts as a guide rail to help trucks back in straight, preventing shelter damage
- Self-contained, remote-mounted power pack
- Constant restraining force to help prevent "trailer creep"
- Electronic components and controls remote-mounted inside dock
- Double acting hydraulic cylinder
- Heater tracer cables to prevent ice build-up

### **SEALS & SHELTERS**

**SERCO DOCK SEALS AND SHELTERS** provide long-lasting solutions to safeguard loading docks against weather-related accidents, escalating energy bills and expensive pilfering. Serco provides dock seal and shelter products to fit every application and budget including these exclusive specialty seals and shelters.

#### **ULTRA SEAL®** ▶

- One-piece, diagonal-cut foam constructioin
- Multi-position internal retention straps
- Patented design insulates like a seal and provides full trailer access like a shelter





#### **<b>↓ ULTRA DOCK SHELTER®**

- Withstands off-center trailers without damage
- Roll formed galvanized steel framing
- Creates a tight-seal between the building wall and the back of the truck

#### GUARDIAN™ HEAD PAD ▶

- Doubles the life of dock seals
- Withstands abusive yard jockey applications
- Only head pad to move vertically with air ride suspensions





#### **◆ SNAPBACK® DOCK SHELTER**

- Services a wide variety of trailer sizes and types
- Flexible frame yields to misguided trailers, preventing costly building and shelter damage

#### **LOADWARRIOR® SPECIALTY LIFT PRODUCTS**

**SERCO OFFERS A COMPLETE LINE OF LOADWARRIOR** hydraulic, air and mechanical lift products to make your workforce more productive and efficient.



#### **4 LOADWARRIOR TRUCK LEVELER**

- Used when dock is too high or low to service trailers with conventional dock levelers
- Safely raises and lowers the trailer to match the height of the loading dock
- Reduces the ramp angle to the back of the trailer
- Available with integral wheel chocking system

#### LOADWARRIOR HYDRAULIC DOCK LIFT >

- Cost- and space-efficient alternative to truck well recesses and concrete ramps
- Accomodates a wide variety of truck styles; from 20" step vans or pick-up trucks, to high cube vans, standard semi trailers and 60" high stake bed trailers
- Flexible mounting option





#### **◆ LOADWARRIOR IN-PLANT SCISSORS LIFT**

- Available in 1,500 to 8,000 lbs. capacities
- Solid steel legs with stiffiner bars for extra strength and support.
- High pressure cylinders with safety velocity fuses to prevent uncontrolled descent

1612 Hutton Drive, Suite 140 Carrollton, TX 75006

Tel: 1.800.933.4834 Fax: 972.389.4769



Email: sales@sercoentrematic.com www.sercoentrematic.com

A continuing research program is in effect at Serco. We reserve the right to incorporate product improvement at any time without prior notice.